

1917 Survey of AMELIA ISLAND

Bound on the west by the Amelia River, north by the entrance to St. Mary's River, east by the Atlantic Ocean and South by Nassau Sound (today's Talbot Park system)

Amelia City

1945 - Approval of the site plan for "Gerbing's Azalea Gardens"



SKETCHES OF AMELIA ISLAND AND FERNANDINA BEACH

The Mark of William Maurer




Camellia japonica 'Otomi', 'Pink Perfection'











Camellia japonica 'Professor Sargent'



CAMELLIAS G.G.C. GERBING

AMELIA

One of my own seedlings, named for the home of my Camellia Gardens, Amelia City. The red blooms have a coppery tinge. In form they are semi-double to loose peony shape, with thick petals of very fine substance. Free flowering from December through March. Shining deep green foliage, rather rounded at the tips of the leaves. A slow, stocky, upright grower. Quite hardy. A new variety released in 1944. Will stand full sun.



From a small start in 1932, I have developed my show gardens and nursery to a point where I have 250,000 Camellias and Azaleas occupying 15 acres of the ground along the banks of the Amelia River. The story of the development of the business may interest my friends and customers.

Preface, <u>Camellias</u> by G. G. Gerbing

Gardens After 60 Years of Neglect

- Light needed for plants to flourish
 - New, Unwanted Trees
 - Vines Everywhere
 - Underbrush
 - Restore/ Relocate Curbing







Gardens After 60 Years of Neglect

- Light needed for plants to flourish
 - New, Unwanted Trees
 - VinesEverywhere
 - Underbrush
 - Restore/ Relocate Curbing



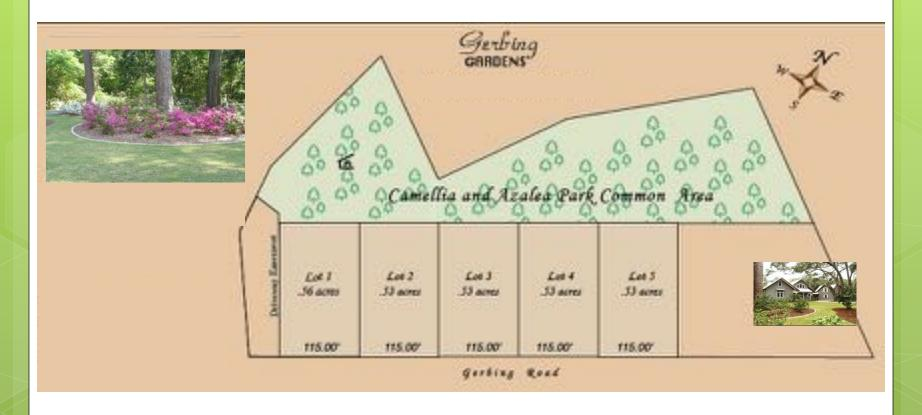




Gerbing Gardens Restoration

- Restore Gardens for Cottages and Common Azalea Garden Space
- Preservation of Azaleas and Camellias
 - Transplant Plants to Temporary Garden for later use as landscaping
 - Landscape new, cottage homes with original plants

Today's Survey – Gerbing Gardens



Landscaping With Original Plants
















Unusual stacking of petals

Variegated foliage caused by virus







Three different bloom forms from the same tree



Two Blooms from the same tree



Gerbings Gardens,

admission in 1947, 60 cents (\$7.78 in 2022)






Azalea Trails, Gerbings Gardens







Festival of Flowers, Gerbings Gardens, 1947



MARSH-KORNEGAK, INC. JACKSONVELE, FL

Sunday Afternoon

Gerbing's Gardens-2.30


THIRD ANNUAL BEAUTY CONTEST

18 Lovely Little Ladies 16

ZACK (Smiling Jack) MOSLEY Chairman Judging Committee

Chamman Judging Committee

ADMISSION 50c and \$1.00



GUSTAV GERBING 1900 to 1982

Oyster Flats, Amelia River







Gerbing Oyster Farm



Gerbing Oyster Farm, Fernandina, Fla.

'MRS. G. G. GERBING' - Azalea indica



'MRS. G. G. GERBING' - Azalea indica



Mrs. G. G. Gerbing Azalea

Azalea indica 'Mrs. G. G. Gerbing' SKU #00215

This time honored variety is the standard for white Satsuki azaleas. Blooms early and abundantly in medium, single pure white flowers. Dense foliage on dense spreading shrub produces a versatile landscape candidate, Ideal for urban landscapes. A natural in Asian-inspired gardens.

USDA Zone (7) 7-9

Change

Your climate might be too cold

for this plant:

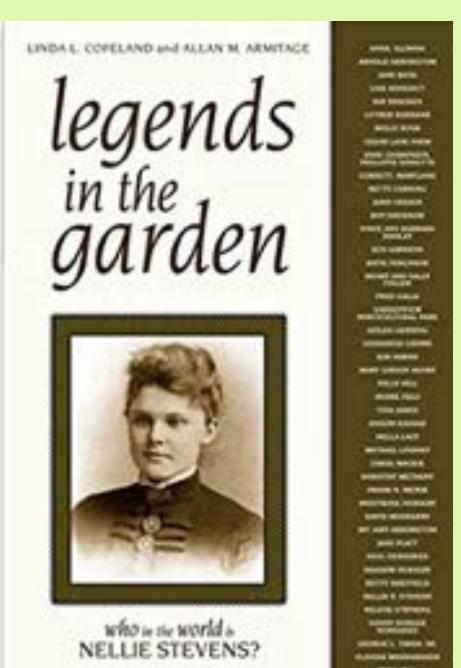
Light Needs

Filtered sun

Water Needs

Keep soil moist but not soggy.

'MRS. G. G. GERBING' - Azalea indica





Pansy Planting

By GUS GERBING



Gus Gerbing

bed, apply a sprinkling of 10-10 you will plant.

Take a spade or trowel and thoroughly loosen the soil mixing the pellets with the soil. Rake level and water thodays before planting. Plant as you have planted and wateryour Pansy plants with the ed them. Dust Chlorodane dust roots straight down; the crown the top of the soil.

full sun and are completely on the package.

Now is the time to get your hardy. They will start flower-Pansy plants planted. Prepare ing about January, and will the bed, flower box, or edge of a continue to flower until late June. You will have to pick off pellets on the surface where the old flowers to prevent them from forming seeds.

If you do not remove the old blossoms, they will hardly last through April or May.

Cut Worms occasionally deroughly. Leave if for about six stroy some of the plants as soon on the plants and surrounding of the plant murt be level with area, feed them about mid-December with any balanced Remember that Pansies need fertilizer. Follow the directions

Members of the Men's Camellia Club meet to discuss the flower show: Pensacola, Florida (Florida Archives)



C008900

Members of the Men's Camellia Club meet to discuss the flower show : Pensacola, Florida



Fernandina Beach Mens Garden Club

Hal Belcher
Gus Gerbing
Ralph May
Fletcher Shurley
John Weisner



Camellia jap. "Alba Perfection"



FERNANDINA

This is one of my own seedlings, which I have named for the town of Fernandina, Florida. The large flowers of loose peony form are deep rosy red in color; they begin opening in December and continue through February. The foliage is very long, sharply pointed, deep glossy green. Dwarf and spreading in growth—inclined to be willowy. Quite lardy. This is a new variety which was released in 1944. Can be planted in full sum or shade.



FERNANDINA


Miles Beach of Magnolia Plantation Gardens and Florence Crowder, American Camellia Society



Becky Jordi (r.), Nassau Co. Cooperative Ext. Agent and Master Gardener



Camellias, by Jennifer Trehane President, International Camellia Society



Great Gardens of America Preservation Alliance







AMERICAN CAMELLIA SOCIETY, Fort Valley, GA
Tours
Gardens, mature camellias and azaleas
Nursery – plant sales
Incredible online resources for education

CAMELLIA FOREST NURSERY

CAMELLIA SHOP (originally Gene Phillips, Savannah)
Mail order camellias
Collection of Camellia sinensis (tea plants)

CAMELLIA TRAIL (see American Camellia Society website for map)

Bamboo Gardens
Coastal Georgia Botanical Garden
Judge Solomon's Camellias propagated
by Gene Phillips